

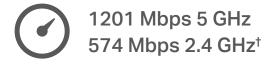




# AX1800 Gigabit Wi-Fi 6 Access Point

Dual Band & Gigabit Port











# Highlights

### Multiple Opeartion modes

TL-WA1801 supports multiple operation modes: Access Point, Range Extender, Client and Multi-SSID (VLAN Support) modes to meet any network need.

#### Access Point Mode (Default Mode)

Transform your existing wired network into a wireless network



#### Range Extender Mode

Extend your existing wireless coverage by repeating the wireless signal



#### Client Mode

Acting as a "Wireless Adapter" to connect your wired devices (e.g. Xbox/PS3) to a wireless network



#### Multi-SSID Mode

Simultaneously supports up to four separate SSIDs and VLANs on each band, making it ideal for offices where different departments with different access policies share a wireless network



# Captive Portal Marketing, Designed for Small Businesses

Captive Portal offers unique marketing opportunities, especially for small businesses like cafes or pharmacies. Utilize a flexibly designed portal page—requiring customers to view an advertisement or accept a set terms for internet access—to improve brand awareness or deliver marketing messages.

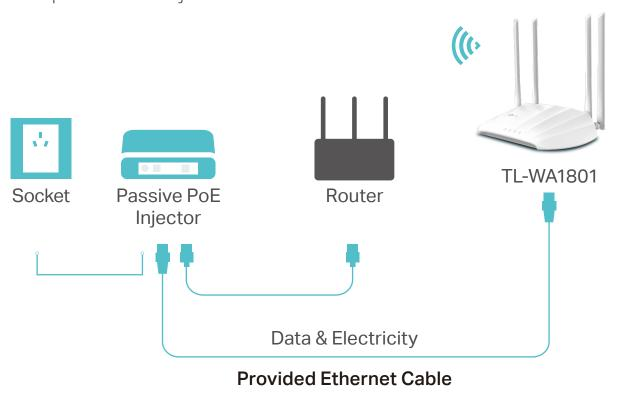


# Highlights

## Passive PoE for More Flexible Deployment

The TL-WA1801 can be powered using an Ethernet cable to simultaneously send data and electricity to wherever your Acess Point may be located even up to 100 feet away.

\*Use the Ethernet cable (included in the box) to connect your Access Point and the passive PoE injector.




## Vast Wi-Fi Coverage


Beamforming technology concentrates Wi-Fi towards devices to create stronger connections. Four external antennas deliver Wi-Fi to every corner of your home<sup>†</sup>.



## Features







## Speed

- Ultimate Wireless Speed 1201 Mbps at 5 GHz + 574 Mbps at 2.4 GHz<sup>†</sup>
- · Gigabit Ethernet Port Make full use of the gigabit broadband speed

## Wi-Fi Range

- Ultimate Range Wi-Fi Four high-gain external antennas deliver a Wi-Fi signal to every corner of your home, making all of your connections more efficient and stable
- · Beamforming Technology Sends targeted Wi-Fi signal to individual devices for stronger connections


#### Ease of Use

- Multi-Mode Supports Access Point, Range Extender, Client and Multi-SSID (VLAN Support) modes to meet any network need
- · Intuitive Web UI Ensures quick and simple installation without hassle
- · WPS Makes secure wireless connection quick and easy with the push of a WPS button
- · Quick Wi-Fi Sharing Generates a QR code from Web UI to quickly share Wi-Fi with your guests

# **Specifications**

#### Hardware

- · Ethernet Port: 1 10/100/1000 Mbps Ethernet Port (Supports Passive PoE)
- · Buttons: Power On/Off Button, WPS Button, Reset Button
- · Antennas: 4 Fixed High Performance Antennas
- · External Power Supply: 48V/0.375A
- · Dimensions (W x D x H): 8.9x5.7x1.5 in (225x145.5x37mm)



#### Wireless

- · Wireless: IEEE802.11b/g/n/ax 2.4 GHz, IEEE 802.11a/n/ac/ax 5 GHz
- · Frequency: 2.4 GHz and 5 GHz
- · Signal Rate: 1201 Mbps at 5 GHz, 574 Mbps at 2.4 GHz
- · Transmit Power:

CE: <20dBm(2.4GHz), <23dBm(5.15GHz~5.25GHz)

FCC: <30dBm(2.4GHz&5GHz)

· Reception Sensitivity:

#### 5 GHz:

11a 6 Mbps: -97 dBm, 11a 54 Mbps: -76 dBm 11ax HE20(MCS0): -96 dBm, 11ax HE20(MCS11): -65 dBm 11ac VHT40(MCS0): -93 dBm, 11ac VHT40(MCS9): -67 dBm 11ax HE80(MCS0): -90 dBm, 11ax HE80(MCS11): -60 dBm

#### 2.4 GHz:

11g 54Mbps: -75 dBm

11ax HE20(MCS0): -95 dBm, 11ax HE20(MCS11): -65 dBm 11ax HE40(MCS0): -92 dBm, 11ax HE40(MCS11): -62 dBm

· Wireless Function:

Enable/Disable Wireless Radio, WDS Bridge, WMM, Wireless Statistics, Wireless Multicast Forwarding, DHCP Server, Access Control

· Wireless Security:

WPA/WPA2, WPA-PSK/WPA-PSK2, WPA3 encryptions

# **Specifications**

#### Software

· Quality of Service: WMM

· DHCP: Server, DHCP Client List

· Wireless Modes: Access Point, Range Extender, Client, Multi-SSID

· Protocols: IPv4, IPv6

· System Tools: SNMP, Ping Watch Dog







For more information, please visit

https://www.tp-link.com/products/details/?model=TL-WA1801

or scan the QR code left

©2023 TP-Link

†Maximum wireless signal rates are the physical rates derived from IEEE Standard 802.11 specifications. Actual wireless data throughput and wireless coverage are not guaranteed and will vary as a result of network conditions, client limitations, and environmental factors, including building materials, obstacles, volume and density of traffic, and client location.

†Use of MU-MIMO requires clients to also support MU-MIMO.

Others

· Certification:

CE, FCC, RoHS

· System Requirements:

Internet Explorer 11+, Firefox 12.0+, Chrome 20.0+, Safari 4.0+, or other JavaScript-enabled browser

**Environment:** 

Operating Temperature: 0°C ~ 40°C(32°F ~ 104°F)

Storage Temperature: -40°C ~ 70°C (-40°F ~ 158°F)

Operating Humidity: 10%~90% non-condensing

Storage Humidity: 5%~90% non-condensing

Package Contents

Wireless Access Point TL-WA1801

Power Adapter

RJ45 Ethernet Cable

Quick Installation Guide

PoE Power Injector